Adiabatic polaron dynamics and Josephson effect in a superconducting molecular quantum dot

Alex Zazunov and Reinhold Egger

Institut für Theoretische Physik, Heinrich-Heine-Universität, D-40225 Düsseldorf, Germany (Received 14 December 2009; revised manuscript received 18 February 2010; published 9 March 2010)

We study the Josephson current through a resonant level coupled to a vibration mode (local Holstein model) in the adiabatic limit of low oscillator frequency. A semiclassical theory is then appropriate and allows us to consider the oscillator dynamics within the Born-Oppenheimer approximation for arbitrary electron-vibration couplings. The resulting Fokker-Planck equation has been solved in the most relevant underdamped limit and yields the oscillator distribution function and the Josephson current. Remarkably, a transition from single-well to double-well behavior of the effective oscillator potential surface is possible and can be tuned by variation in the superconducting phase difference. The Josephson current is shown to be only weakly affected by the electron-vibration coupling due to strong phonon localization near the bottom of the potential surface.

DOI: 10.1103/PhysRevB.81.104508

PACS number(s): 74.50.+r, 74.78.Na, 73.63.-b

I. INTRODUCTION

The field of molecular electronics continues to pose interesting scientific questions that are also of applied relevance. Many aspects of charge transport through junctions containing a single molecule have already been clarified,^{1,2} and rela-tively simple theoretical models^{3–17} can often capture the essential physics in such devices; see also Ref. 18 for a recent review. To quote just a few important experimental works, single-molecule transport has been studied using different organic molecules,¹⁹ fullerenes,^{20–22} carbon nanotubes,^{23,24} and single hydrogen molecules between Pt leads.²⁵ When two superconducting (instead of normal-state) electrodes with a phase difference ϕ are attached to the molecule, the Josephson effect²⁶ implies that an equilibrium current $I(\phi)$ can flow through the molecular junction. The impressive experimental control over supercurrents through molecular junctions achieved recently (see, for instance, Ref. 27 and references therein) has been accompanied by first theoretical studies investigating the effects of vibrational or conformational molecular modes on the supercurrent. In particular, the effect of just one harmonic vibration mode coupled to a single-level quantum dot ("local Holstein model") has been considered in the superconducting version. Analytical results have been obtained via perturbation theory in the moleculeto-lead tunnel couplings²⁸ or in the electron-vibration coupling.^{29,30} Other works have modeled the conformational mode as a two-level system.³¹

In this work, we consider the superconducting local Holstein model describing a single spin-degenerate electronic state coupled to the vibration mode and to two superconducting electrodes with phase difference ϕ . We focus on the *adiabatic regime*, where the oscillator dynamics is slow on characteristic timescales of the electronic motion, and typically many oscillator quanta are excited under strong electron-vibration coupling. As shown below, this situation is analogous to a heavy Brownian particle in a fast non-Ohmic fermionic environment.³⁶ The oscillator distribution function and the Josephson current can then be calculated by using a semiclassical description of the oscillator dynamics. Thereby, a nonperturbative treatment of the electron-vibration coupling is possible and controlled calculations can be performed in so far unexplored parameter regimes. Similar ideas have been employed before in the description of nonequilibrium normal-state transport for this model,^{9,16} which are here generalized to the superconducting case. We address the equilibrium case (no bias voltage), where the phase difference ϕ is the relevant control parameter coupling to the oscillator's motion. Note that typical superconducting gap scales are of the order of $\Delta \approx 1$ meV, and in many experimentally studied cases,^{32–35} the relevant vibrational energy scale is significantly smaller than Δ and our theory is directly applicable.

The structure of this paper is as follows. In Sec. II, we discuss the model and introduce our semiclassical approach. In Sec. III, we then consider the oscillator dynamics within the Born-Oppenheimer approximation, and we derive the Fokker-Planck equation for the distribution function in energy space. The approach is employed to obtain the results presented in Sec. IV, followed by a discussion and some conclusions in Sec. V. We mostly use units where $e=\hbar=k_B=1$.

II. MODEL AND SEMICLASSICAL APPROACH

A. Model

We start by describing a minimal model of a molecular quantum dot sandwiched by two superconducting leads. Similar to the normal-state case,¹⁸ this model can capture essential aspects of the relevant physics in such devices. Writing the full Hamiltonian $H=H_0+H_T+H_{\text{leads}}$, the term H_0 describes the isolated "molecule," including the vibration mode and its coupling to the electronic state. H_T refers to the electronic tunneling Hamiltonian connecting the molecular level to the superconducting electrodes, and H_{leads} describes the s-wave BCS superconducting leads with phase difference ϕ . In this work, we only discuss the equilibrium case where both leads have the same chemical potential. Concerning H_0 , we assume that only one spin-degenerate molecular electronic state is relevant, with (bare) energy ϵ_0 . The corresponding fermion operator is d_{σ} for spin projection $\sigma = \uparrow, \downarrow$. The molecular dot is supposed to also host a dominant vibration mode of frequency Ω , and we retain only this quantum oscillator mode with dimensionless canonically conjugate operators x and p. Following standard arguments,¹⁸ usually the most important coupling (λ) to d_{σ} is contained in a dot Hamiltonian of the form

$$H_0 = (\epsilon_0 + \lambda x) \sum_{\sigma} \left(d_{\sigma}^{\dagger} d_{\sigma} - \frac{1}{2} \right) + \frac{\Omega}{2} (p^2 + x^2).$$
(1)

In this representation, the oscillator acts as a charge parity detector, since it is displaced by the dot charge $\hat{n} = \sum_{\sigma} d_{\sigma}^{\dagger} d_{\sigma}$ only for even $n = \{0, 2\}$. It is convenient to employ the Nambu formalism, where fermion operators are combined in the Nambu spinors $d = (d_{\uparrow}, d_{\downarrow}^{\dagger})^T$ and $\psi_{jk} = (\psi_{jk,\uparrow}, \psi_{j(-k),\downarrow}^{\dagger})^T$ for electrons in the left or right lead (j=L/R) with momentum *k*. The leads are then described by a pair of BCS Hamiltonians,

$$H_{\text{leads}} = \sum_{j,k} \psi_{jk}^{\dagger} (\epsilon_k \sigma_z + \Delta \sigma_x) \psi_{jk}, \qquad (2)$$

with normal-state dispersion ϵ_k and BCS gap Δ (taken real and positive); for simplicity, we consider identical superconductors. The standard Pauli matrices $\sigma_{x,y,z}$ and σ_0 =diag(1,1) act in Nambu space. Tunneling of electrons between the dot and the leads corresponds to

$$H_T = \sum_{j=L,R=+,-} \sum_k t_0 \psi_{jk}^{\dagger} \sigma_z e^{\pm i \sigma_z \phi/4} d + \text{H.c.}, \qquad (3)$$

where we assume that both dot-to-lead tunnel couplings t_0 are equal and k independent; the generalization to asymmetric cases is straightforward. The superconducting phase difference ϕ enters via the phase factor dressing the tunnel matrix element. Finally, we define the hybridization energy $\Gamma = \pi \nu_0 |t_0|^2$, where $\nu_0 = 2\Sigma_k \delta(\epsilon_k)$ is the normal density of states in the leads.

We next employ the real-time path integral technique^{1,36} to derive an effective action for the oscillator alone, i.e., we integrate out all electronic degrees of freedom. Although we study an equilibrium problem, it is technically easier to obtain the semiclassical limit from the real-time Keldysh technique.¹ We thus introduce the standard forward (backward) branch of the Keldysh contour, with oscillator trajectories $x_1(t) [x_2(t)]$. These define the *classical* trajectory $x(t) = (x_1+x_2)/2$ and the *quantum* part $y(t)=x_1-x_2$. The path-integral expression for the time evolution operator of the system then takes the form

$$\mathcal{Z} = \int \mathcal{D}x \mathcal{D}y e^{i(S_0 + S_e)},\tag{4}$$

where the action of the uncoupled oscillator is

$$S_0 = -\int dt y(\Omega^{-1} \ddot{x} + \Omega x), \qquad (5)$$

and S_e is an influence functional which results from tracing out all fermionic variables, ^{1,36}

$$S_e = -i \operatorname{Tr} \ln\left(\check{G}^{-1} - \frac{\lambda}{2}\sigma_z y\right)$$
$$= -i \operatorname{Tr} \ln\check{G}^{-1} + i \sum_{n=1}^{\infty} \frac{(\lambda/2)^n}{n} \operatorname{Tr}(\check{G}\sigma_z y)^n.$$
(6)

The trace operation "Tr" extends over Nambu, Keldysh, and time (or energy) space, while the symbols "Tr_N" ("Tr_K") used below will refer to a trace over Nambu (Keldysh) space only. \check{G} denotes the Keldysh Green's function (GF) of the dot for given classical trajectory (y=0); the check notation () indicates the 2×2 Keldysh structure. In terms of the Nambu spinors d, $\check{G}(t_1,t_2)=-i\langle \mathcal{T}_C[d(t_1)d^{\dagger}(t_2)]\rangle$, where \mathcal{T}_C is the time-ordering operator along the Keldysh contour. It is convenient to express the GF $\check{G}(t_1,t_2)=\check{G}(t;\tau)$ with t= $(t_1+t_2)/2$ and $\tau=t_1-t_2$ in the Wigner ("mixed") representation. We will also frequently employ the Fourier transformed expression, $\check{G}(t;\tau)=(2\pi)^{-1}\int d\omega e^{-i\omega\tau}\check{G}(t;\omega)$.

According to Eq. (1), for a given classical trajectory $\{x(t)\}$ of the oscillator, the dot Keldysh GF can be obtained from the Dyson equation

$$\check{G}^{-1} = \check{G}_0^{-1} - \lambda x(t)\sigma_z \check{\tau}_z, \tag{7}$$

which formally represents an infinite-dimensional matrix equation in time (or energy) space and in Nambu-Keldysh space. The (inverse) GF in the absence of the electronvibration coupling is

$$\check{G}_0^{-1} = (i\partial_t - \epsilon_0 \sigma_z) \check{\tau}_z - \check{\Sigma}, \qquad (8)$$

where the Pauli matrices $\check{\tau}_{x,y,z}$ act in Keldysh space. The self-energy $\check{\Sigma}$ originates from the integration over the lead fermions. In frequency representation, the retarded and advanced components (in Nambu space) are given by^{1,26}

$$\Sigma^{R/A}(\omega) = -i\Gamma \frac{\omega\sigma_0 - \Delta\cos(\phi/2)\sigma_x}{\sqrt{(\omega \pm i0^+)^2 - \Delta^2}},$$
(9)

while the Keldysh component follows from the standard equilibrium relation,

$$\Sigma^{K}(\omega) = f(\omega)[\Sigma^{R}(\omega) - \Sigma^{A}(\omega)], \quad f(\omega) = \tanh(\omega/2T).$$
(10)

These components determine the Keldysh matrix structure according to ($\nu = \pm$ denotes the upper/lower branch of the Keldysh contour)

$$\check{\Sigma}_{\nu\nu'}(\tau) = \frac{1}{2} \int \frac{d\omega}{2\pi} e^{-i\omega\tau} [\nu\Sigma^R + \nu'\Sigma^A + \nu\nu'\Sigma^K](\omega). \quad (11)$$

Similarly, the Keldysh GF \check{G} can be decomposed into the retarded $[G^R]$, advanced $[G^A]$, and Keldysh $[G^K]$ components. Note that so far our expressions are exact.

B. Semiclassical approach

In this paper, our main interest concerns the adiabatic case of a slow oscillator, where Ω is the smallest physical frequency scale. In this limit, the kinetic term in S_0 favors small quantum fluctuations y(t), and a semiclassical approach expanding in $\{y(t)\}$ becomes possible. (This approximation can also be justified in the limit of high temperatures.) For the normal case (Δ =0), such an approach has been worked out in detail for nonequilibrium transport in Refs. 9 and 16. It constitutes a controlled approximation for $\Omega \ll \Gamma$ and arbitrary λ . In the superconducting case, we instead require Ω $\ll \min(\Delta, \Gamma)$.

Within a semiclassical approach, we thus evaluate the action S_e up to second order in the quantum amplitude y(t) while keeping the full nonlinear dependence on the classical trajectory x(t),

$$S_e = -i \operatorname{Tr} \ln \check{G}^{-1} + S_e^{(1)} + S_e^{(2)} + \mathcal{O}(y^3).$$
(12)

The first-order term is $S_e^{(1)} = \int dt \mathcal{F}(t) y(t)$, with the total *force* exerted by electrons on the oscillator

$$\mathcal{F}(t) = \frac{i\lambda}{2} \operatorname{Tr}_{N}[G^{K}(t,t)\sigma_{z}] = \lambda[1 - \langle \hat{n}(t) \rangle].$$
(13)

Using the Dyson equation (8), some algebra yields

$$\mathcal{F}(t) = F_e(t) - \int^t dt' \,\eta(t,t')\dot{x}(t'), \qquad (14)$$

with the time-local part of the force,

$$F_e(t) = \frac{i\lambda}{2} \operatorname{Tr}_N[G_0^K(t,t)\sigma_z] + \eta(t,t)x(t).$$
(15)

Here the equal-time value of the damping kernel is

$$\eta(t,t) = \frac{i\lambda^2}{2} \int dt' \operatorname{Tr}_{N,K}(\check{G}_0(t-t')\check{\tau}_z \sigma_z \check{G}(t',t)\sigma_z).$$
(16)

The second term in Eq. (14) describes retarded damping, where the Wigner representation of the real-valued damping kernel $\eta(t,t')$ with t > t' is obtained by solving the equation

$$\left(\frac{1}{2}\partial_t + i\omega\right)\eta(t;\omega) = \frac{\lambda^2}{4}\sum_{s=\pm} s\int \frac{d\omega'}{2\pi} \operatorname{Tr}_N[A_0(t;\omega'+s\omega/2) \times \sigma_z G^K(t;\omega'-s\omega/2)\sigma_z - G_0^K \times (t;\omega'+s\omega/2)\sigma_z A(t;\omega'-s\omega/2)\sigma_z].$$
(17)

Here $A = i(G^R - G^A)$ is the full spectral function of the dot (including the electron-vibration coupling), while A_0 refers to the corresponding $\lambda = 0$ case. The second-order *noise term* is from Eq. (6) given by

$$S_e^{(2)} = \frac{i}{2} \int dt dt' y(t) K(t,t') y(t'), \qquad (18)$$

where the fluctuation kernel has the Wigner representation

$$K(t;\omega) = \frac{\lambda^2}{4} \int \frac{d\omega'}{2\pi} \operatorname{Tr}_N[[A + iG^K](t;\omega' + \omega/2) \\ \times \sigma_z[A - iG^K](t;\omega' - \omega/2)\sigma_z].$$
(19)

C. Weak coupling limit: Fluctuation-dissipation theorem

So far no approximations have been made in treating $S_e^{(1,2)}$, and the above expressions are exact. Before we address the adiabatic regime of small Ω , it is instructive to briefly consider the case of small λ but arbitrary Ω . In that case, the full GF \check{G} entering Eqs. (16), (17), and (19) can be replaced by the free GF \check{G}_0 . Taking into account that $G_0^K(\omega) = f(\omega)[G_0^R(\omega) - G_0^A(\omega)]$, cf. Eq. (10), we find from Eq. (17)

$$\eta(\omega) = \frac{\lambda^2}{2\omega} \int \frac{d\omega'}{2\pi} [f(\omega' + \omega/2) - f(\omega' - \omega/2)] \\ \times \operatorname{Tr}_N[A_0(\omega' + \omega/2)\sigma_z A_0(\omega' - \omega/2)\sigma_z]. \quad (20)$$

Some algebra shows that the fluctuation kernel $K(\omega)$ in Eq. (19) can also be expressed in terms of $\eta(\omega)$,

$$K(\omega) = \omega [n_B(\omega) + 1] \eta(\omega), \qquad (21)$$

where $n_B(\omega) = (e^{\omega/T} - 1)^{-1}$ is the Bose-Einstein function.

Equation (21) constitutes the well-known fluctuationdissipation theorem³⁶ for weak electron-vibration coupling and provides a consistency check for our formalism. In the normal state ($\Delta = 0$), the damping kernel $\eta(\omega)$ is often assumed to be a smooth function of ω , which is then approximated by a constant, $\eta_0 = \eta(\omega = 0)$, according to Eq. (20). Under this approximation, the damping constant entering the equation of motion is just $\eta_0/2$, as follows from the resulting first-order action, $S_e^{(1)} = \int dt y [F_e - (\eta_0/2)\dot{x}]$. In the hightemperature limit, the fluctuation kernel then describes white noise, $K(\tau) = \eta_0 T \delta(\tau)$. In the superconducting case $(\Delta \neq 0)$, however, the above kernels may not exhibit the assumed spectral smoothness. The presence of Andreev bound states is known to cause singular behavior of the dot spectral function $A(t;\omega)$ in the subgap region $|\omega| < \Delta$. We will therefore take into account the electron damping and fluctuation effects on the oscillator's motion throughout the whole spectral range. Furthermore, we now go beyond the weak-coupling limit and consider a nonperturbative theory in the electronvibration coupling λ .

III. ADIABATIC REGIME

A. Born-Oppenheimer approximation

Next we turn to the oscillator dynamics in the adiabatic regime realized for $\Omega \ll \min[\Gamma, E_a(\phi)]$, where $E_a(\phi)$ is the Andreev-level energy (see below). In particular, we require $\Omega \ll \Delta$, which also implies that normal-state results do not follow from the expressions below by sending $\Delta \rightarrow 0$. Since the oscillator dynamics is now much slower than the electronic motion, we can invoke the Born-Oppenheimer (BO) approximation.³⁶ The dot GF \check{G} is thereby approximated by the *adiabatic Green's function* $\check{\mathcal{G}}(t;\omega)$ whose inverse for given t, ω follows from the Dyson equation

$$\check{\mathcal{G}}^{-1}(t;\omega) = \check{G}_0^{-1}(\omega) - \lambda \sigma_z \check{\tau}_z x(t), \qquad (22)$$

which now is a simple 4×4 matrix (in Keldysh-Nambu space) relation. {We often denote $\check{\mathcal{G}}[x(t);\omega] = \check{\mathcal{G}}(t;\omega)$.} This

GF describes a noninteracting dot whose time-dependent energy level $\epsilon(t) = \epsilon_0 + \lambda x(t)$ is determined by the instantaneous displacement x = x(t) of the oscillator. Equation (22) is formally obtained from the Dyson equation (7) for $\check{G}(t_1, t_2)$ in the mixed representation (with $t_{1,2} = t \pm \tau/2$),

$$\begin{split} \check{G}(t;\tau) &= \check{G}_0(\tau) + \lambda \int dt' \check{G}_0(t_1 - t') \check{\tau}_z \sigma_z \\ &\times [x(t) + (t' - t) \dot{x}(t) + \ldots] \\ &\times \left(1 - \frac{t_1 - t'}{2} \partial_t + \ldots\right) \check{G}(t;t' - t_2). \end{split}$$

Noting that ∂_t corresponds to $\dot{x}\partial_x$, all derivative terms are of order $\mathcal{O}(\dot{x})$ and should therefore be neglected within the BO approximation. Using the analogy to an effectively noninteracting quantum dot level, the retarded component of the adiabatic GF follows in the form²⁹

$$\mathcal{G}^{R}(x;\omega) = \frac{\omega(1+\alpha_{\omega}) + \epsilon(x)\sigma_{z} + \alpha_{\omega}\Delta\,\cos(\phi/2)\sigma_{x}}{\mathcal{D}(x;\omega)}, \quad (23)$$

where we introduce the auxiliary quantity

$$\alpha_{\omega} = \frac{i\Gamma}{\sqrt{(\omega + i0^{+})^{2} - \Delta^{2}}}$$
(24)

and the denominator is given by

$$\mathcal{D}(x;\omega) = \omega^2 (1+\alpha_\omega)^2 - \epsilon^2(x) - \alpha_\omega^2 \Delta^2 \cos^2(\phi/2).$$
(25)

The resulting adiabatic spectral function $\mathcal{A}(x;\omega) = \mathcal{A}_a + \mathcal{A}_c$ receives contributions from Andreev levels $(\mathcal{A}_a, \text{ for } |\omega| < \Delta)$ and from quasiparticle continuum states $(\mathcal{A}_c, \text{ for } |\omega| > \Delta)$. The Andreev-level spectral function is given by

$$\mathcal{A}_{a}(x;\omega) = \frac{2\pi}{\partial_{\omega}\mathcal{D}(x;\omega)} \delta(|\omega| - E_{a}(x)) \\ \times \left[\omega(1+\alpha_{\omega}) + \epsilon(x)\sigma_{z} + \alpha_{\omega}\Delta\,\cos(\phi/2)\sigma_{x}\right],$$
(26)

where the ϕ -dependent Andreev-level energy $E_a(x) \in [0, \Delta)$ is a non-negative root of the equation $\mathcal{D}(x; E_a) = 0$. The other components of the adiabatic GF then follow from $\mathcal{G}^A = [\mathcal{G}^R]^{\dagger}$ and the equilibrium relation

$$\mathcal{G}^{K}(t;\omega) = -if(\omega)\mathcal{A}[x(t);\omega].$$
(27)

Next we address the corresponding adiabatic expressions for the damping and fluctuation kernels. Since the damping kernel in Eq. (14) is multiplied by \dot{x} , it is sufficient to replace $\check{G} \rightarrow \mathcal{G}$ in the calculation of the damping kernel η . Using Eqs. (16) and (22), the time-local force (15) reads

$$F_e(x) = \frac{\lambda}{2} \int \frac{d\omega}{2\pi} f(\omega) \operatorname{Tr}_N[\sigma_z \mathcal{A}(x;\omega)], \qquad (28)$$

while the damping [Eq. (17)] and fluctuation [Eq. (19)] kernels are

$$\eta(t;\omega) = \tilde{\eta}[x(t),0;\omega],$$

$$K(t;\omega) = \omega[n_B(\omega) + 1]\tilde{\eta}[x(t), x(t);\omega], \qquad (29)$$

with a generalized "dissipation function"

$$\widetilde{\eta}(x,x';\omega) = \frac{\lambda^2}{4\omega} \int \frac{d\omega'}{2\pi} [f(\omega'+\omega/2) - f(\omega'-\omega/2)] \\ \times \sum_{s=\pm} \operatorname{Tr}_N [\mathcal{A}(x;\omega'+s\omega/2)\sigma_z \mathcal{A} \\ \times (x';\omega'-s\omega/2)\sigma_z] \\ = \widetilde{\eta}(x,x';-\omega) \\ = \widetilde{\eta}(x',x;\omega).$$
(30)

For small λ , the *x* dependence in Eq. (29) can be neglected, and we recover the fluctuation-dissipation theorem (21). The decomposition $\mathcal{A} = \mathcal{A}_a + \mathcal{A}_c$ implies that $\eta = \eta_a + \eta_c$ and $K = K_a + K_c$ separate into contributions from the Andreev-level states and from continuum states. Mixed terms involving transitions between Andreev-level and continuum states turn out to be always strongly suppressed in the adiabatic regime due to the presence of an energy threshold $\Delta - E_a$ in the fermionic spectrum. As a result, such terms can safely be neglected.

At this point, we pause and summarize what we have achieved so far. The total effective action of the oscillator within the BO approximation is

$$S = -\int dt y [\Omega^{-1} \ddot{x} - F(x) + \int^{t} dt' \, \eta(t, t') \dot{x}(t')] + \frac{i}{2} \int dt dt' \, y(t) K(t, t') y(t') - i \, \mathrm{Tr} \, \mathrm{ln} \check{\mathcal{G}}^{-1}, \qquad (31)$$

where $F(x) = -\Omega x + F_e(x)$ is the total potential force. The Wigner representation of the dissipation and fluctuation kernels is

$$\eta(t;\tau) = \int_0^\infty \frac{d\omega}{\pi} \cos(\omega\tau) \,\widetilde{\eta}[x(t),0;\omega],$$
$$K(t;\tau) = \int_0^\infty \frac{d\omega}{2\pi} \cos(\omega\tau) \,\omega \,\coth(\omega/2T) \,\widetilde{\eta}[x(t),x(t);\omega],$$
(32)

with the generalized dissipation function $\tilde{\eta}$ in Eq. (30).

Before proceeding with the solution of the above stochastic problem, we briefly address the analytically tractable limit $\Gamma \gg \Delta$. While the resulting expressions are not used in the full numerical solution in Sec. IV, they are useful to develop intuition and to determine whether the underdamped vs overdamped regime is realized, see Sec. III D. For $\Gamma \gg \Delta$, the Andreev-level energy is^{1,26}

$$E_a(x) = \Delta \sqrt{1 - \mathcal{T}(x)} \sin^2(\phi/2)$$
(33)

with the x-dependent effective transmission probability

ADIABATIC POLARON DYNAMICS AND JOSEPHSON ...

$$\mathcal{T}(x) = \frac{1}{1 + \epsilon^2(x)/\Gamma^2}.$$
(34)

The Andreev-level contribution to the fluctuation kernel $K(x(t); \omega)$ is then given by

$$K_a(x;\omega) = \frac{\pi\lambda^2}{\Gamma^2} \sum_{n=0,\pm 1} \Xi_n(x) \,\delta[\,\omega - 2nE_a(x)\,]. \tag{35}$$

With the Fermi function $n_F(\omega) = (e^{\omega/T} + 1)^{-1}$, we use the auxiliary functions

$$\Xi_0(x) = n_F [E_a(x)] n_F [-E_a(x)] [1 - \mathcal{T}(x)] \mathcal{T}^3(x)$$

$$\times \frac{4\Delta^4}{E_a^2(x)} \sin^4(\phi/2),$$

$$\Xi_{\pm 1}(x) = \{ n_F [\mp E_a(x)] \}^2 \mathcal{T}^3(x) \frac{\Delta^4 \sin^2 \phi}{2E_a^2(x)}.$$

The zero-frequency peak in $K_a(x;\omega)$ is determined by quantum fluctuations of the Andreev-level current³⁷ when the reflectivity is finite, $\mathcal{T}(x) < 1$. The *continuum* contribution to the above kernels exhibits only very weak dependence on ω and can be evaluated by taking the $\omega \rightarrow 0$ limit. We find $K_c(x;\omega) \approx T\eta_c(x;\omega)$ with $\eta_c(x;\omega) \approx (2\lambda/\Gamma)^2 e^{-\Delta/T}$. As a function of ω , both kernels $\eta[x(t);\omega]$ and $K[x(t);\omega]$ exhibit a constant background due to the continuum states, responsible for Ohmic dissipation.³⁶ Superimposed on this Ohmic part, we have the Andreev level δ -type contributions. They include a peak at zero frequency. We then turn back to the full problem characterized by arbitrary ratio Γ/Δ .

B. Fokker-Planck equation in energy space

Following standard arguments,³⁶ we can transform the effective action (31) to an equivalent Langevin equation. Using a Hubbard-Stratonovich transformation,

$$e^{-yKy/2} = \int \mathcal{D}\xi e^{-\xi K^{-1}\xi/2 + i\xi y},$$

we introduce the auxiliary field $\xi(t)$. Functional integration over *y* then yields

$$\mathcal{Z} = \int \mathcal{D}x \mathcal{D}\xi e^{-\xi K^{-1}\xi/2} \det(\check{\mathcal{G}}^{-1}) \,\delta(\mathcal{L}[x,\xi]), \qquad (36)$$

which enforces the Langevin equation

$$\mathcal{L}[x,\xi] = \Omega^{-1}\ddot{x} - F(x) + \int^{t} dt' \,\eta(t,t')\dot{x}(t') - \xi(t) = 0$$
(37)

with Gaussian noise $\xi(t)$. The stochastic noise field has zero mean and variance $\langle \xi(t)\xi(t')\rangle = K(t,t')$. In what follows, we consider the *weak damping limit*,³⁶ where the damping force $(\alpha \dot{x})$ is small compared to the potential force F(x). In this underdamped regime, the oscillator energy E varies slowly on the timescale Ω^{-1} . We quantify this condition in terms of the system parameters in Sec. III D.

We proceed by writing a Langevin equation for the slow energy variable E(t), which is averaged in time over the (energy-dependent) oscillator period T_E . Technically, by multiplying the Langevin equation by \dot{x} and defining $\tilde{\xi} = \dot{x}\xi$, we find

$$\frac{d}{dt}\left(\frac{\dot{x}^2}{2\Omega} + U(x)\right) = -\int^t dt' \,\eta(t,t')\dot{x}(t)\dot{x}(t') + \tilde{\xi}(t), \quad (38)$$

where U(x) is an effective oscillator potential with $F(x) = -\partial_x U(x)$, and $\langle \tilde{\xi}(t) \tilde{\xi}(t') \rangle = K(t,t') \dot{x}(t) \dot{x}(t')$. The change of the oscillator energy

$$E(t) = \dot{x}^2 / (2\Omega) + U(x)$$

is thus determined by the work done by the damping force $-\eta \dot{x}$ and by the fluctuations. Averaging Eq. (38) over T_E yields a Langevin equation in energy space,

$$\dot{E}(t) = -\eta(E) + \xi_E(t), \quad \langle \xi_E(t)\xi_E(t')\rangle = K(E)\,\delta(t-t'),$$
(39)

where $\eta(E)$ determines the energy dissipation rate and K(E) describes multiplicative (state-dependent) noise,

$$\eta(E) = \int_{0}^{T_{E}} \frac{dt}{T_{E}} \int^{t} dt' \, \eta(t, t') \dot{x}(t) \dot{x}(t'),$$
$$K(E) = \int_{0}^{T_{E}} \frac{dt}{T_{E}} \int dt' K(t, t') \dot{x}(t) \dot{x}(t').$$
(40)

The corresponding Fokker-Planck equation³⁶ governing the energy distribution function w(E,t) of the oscillator is

$$\partial_t w(E,t) = \partial_E \bigg(\eta(E) w(E,t) + \frac{1}{2} \partial_E [K(E) w(E,t)] \bigg).$$
(41)

A similar Fokker-Planck equation has been derived previously^{9,16} for the normal-state case. However, the kernels $\eta(t,t')$ and K(t,t') were approximated by time-local $[\propto \delta(t-t')]$ expressions in Eq. (40).

The stationary solution of Eq. (41) is given by the *gener*alized Boltzmann distribution,

$$w(E) = \mathcal{N}K^{-1}(E)\exp\left(-\int^{E} \frac{dE'}{T_{\rm eff}(E')}\right),\tag{42}$$

where $T_{\text{eff}}(E) = K(E)/2 \eta(E)$ is an *effective energy-dependent* temperature and \mathcal{N} a normalization constant.

In order to compute the fluctuation-dissipation coefficients (40), we introduce a velocity-velocity correlation function at energy *E*. For a periodic solution $x=x(t) = x(t+T_E)$ of the undamped oscillator problem at given energy *E*, we take the correlator

$$Q_E(t;\tau) \equiv \dot{x}(t+\tau/2)\dot{x}(t-\tau/2)|_E = \sum_{n=-\infty}^{\infty} Q_{E,n}(t)e^{-in\Omega_E\tau},$$
(43)

where $Q_{E,n} = Q_{E,n}^* = Q_{E,-n}$ and $\Omega_E = 2\pi/T_E$. Using Eq. (32), we find

$$\eta(E) = \int_0^{T_E} \frac{dt}{2T_E} \sum_n Q_{E,n}(t) \,\widetilde{\eta}[x(t), 0; n\Omega_E], \qquad (44)$$

$$K(E) = \int_{0}^{T_{E}} \frac{dt}{2T_{E}} \sum_{n} Q_{E,n}(t)$$

 $\times n\Omega_{E} \operatorname{coth}(n\Omega_{E}/2T) \widetilde{\eta}[x(t), x(t); n\Omega_{E}].$ (45)

While the above equations are straightforward to solve numerically in the case of a single-well potential, it is also possible to encounter bistable behavior as reported for the normal-state case.¹⁶ We will discuss the transition from a single well to a double well potential U(x) in detail in Sec. IV. For the case of a double-well potential U(x) with barrier height E_b , there are two solutions $w_{1,2}(E)$ defined within each well region $(E < E_b)$, and a third solution $w_3(E)$ applicable for energies above the barrier $(E > E_b)$. These solutions have to be matched by boundary conditions.^{9,16} In particular, continuity imposes $w_1(E_b)+w_2(E_b)=w_3(E_b)$, and the transition probability to each well at the separatrix should be equal, $w_1(E_b)=w_2(E_b)$.

C. Current

In the adiabatic approximation, the Josephson current is given by^{29}

$$I = -\Delta \sin(\phi/2) \int \frac{d\omega}{2\pi i} f(\omega) \alpha_{\omega} \operatorname{Tr}_{N} [\sigma_{x} \langle \mathcal{G}^{R}(x;\omega) \rangle_{\text{osc}}],$$
(46)

which involves time averaging over an oscillator period T_E for given *E*, followed by an average over the oscillator energy using the stationary distribution (42),

$$\langle \check{\mathcal{G}}(x;\omega) \rangle_{\text{osc}} = \int dEw(E) \int_{0}^{T_{E}} \frac{dt}{T_{E}} \\ \times \delta \left[\frac{\dot{x}^{2}}{2\Omega} + U(x) - E \right] \check{\mathcal{G}}[x(t);\omega]. \quad (47)$$

Analytic continuation then yields for the Josephson current

$$I(\phi) = -2T\Delta^2 \sin(\phi) \sum_{\nu_n > 0} \tilde{\alpha}_{\nu_n}^2 \langle \mathcal{D}^{-1}(x; i\nu_n) \rangle_{\text{osc}}$$
(48)

with fermion Matsubara frequencies $\nu_n = (2n+1)\pi T$ (integer *n*). Equation (24) yields $\tilde{\alpha}_{\nu} = \alpha_{i\nu} = \Gamma / \sqrt{\Delta^2 + \nu^2}$, and a similar result is obtained for \mathcal{D} from Eq. (25).

D. Underdamped regime

In practice, the physically most relevant parameter regime corresponds to underdamped motion of the oscillator. This can be shown by an estimate for $\eta(E)$ given next. In Sec. IV, we also show the full numerical result for $\eta(E)$ to self-consistently verify that one indeed stays in the weak-damping limit. Our analytical estimates were obtained for $\Gamma/\Delta \gg 1$.

For given energy *E*, the Andreev-level contribution $\eta_a(E)$ is nonzero only if the oscillator path $x=x_E(t)$ passes through x=0. We find

$$\frac{\eta_a(E)}{\Omega^2} \simeq g_a \sqrt{E/\Omega} \tag{49}$$

with the dimensionless number

$$g_a = n_F(E_0)n_F(-E_0)\frac{\lambda\epsilon_0}{TE_0}\left(\frac{\mathcal{T}(0)\Delta\,\sin(\phi/2)}{\Gamma}\right)^2,$$

where $E_0 = E_a(0)$ denotes the bare Andreev-level energy. This estimate is obtained for zero Andreev-level width $\gamma_a = 0$ and by neglecting the (*E*-dependent) renormalization of the oscillator frequency. (In the numerical analysis below, we use $\gamma_a = 0.01\Delta$.)

On the other hand, the continuum contribution to the damping kernel η is estimated by

$$\frac{\eta_c(E)}{\Omega^2} \simeq \frac{TE}{\Omega\Delta} \left(\frac{2\lambda}{\Gamma}\right)^2 e^{-\Delta/T}.$$
(50)

Note that the two contributions scale differently with *E*. The underdamped regime is realized when $\eta(E)/\Omega^2 < 1$. It is straightforward to observe from the above expressions that for $\lambda \leq \Gamma$, this condition is always fulfilled. The underdamped regime may cover even significantly larger electron-vibration couplings λ .

IV. RESULTS AND DISCUSSION

Let us now describe results obtained from this semiclassical approach. We here only consider parameter sets consistent with the assumption of *underdamped adiabatic motion* of the oscillator, see Sec. III D. In addition, we shall assume good coupling between dot and electrodes, $\Gamma/\Delta > 1$, consistent with the fact that we neglect Coulomb interaction effects on the dot. Note that the opposite case $\Gamma/\Delta < 1$ was studied in Ref. 10.

The numerical calculation goes as follows. We first compute the effective potential U(x) according to Eq. (28). Having determined the effective potential U(x), the calculation proceeds by computing $Q_{E,n}$ as defined in Eq. (43). This involves a numerical solution of the classical equations of motion in the potential U(x), which are always periodic (the oscillation period T_E is thereby obtained numerically). Subsequently we compute the damping kernel $\eta(E)$ using Eq. (44), and the fluctuation kernel K(E) from Eq. (45). These kernels then result in the probability distribution w(E) according to Eq. (42), and finally the Josephson current-phase relation is obtained from Eq. (48).

A. Single-well case

Figures 1–3 show our numerical results for the following set of system parameters: $\Gamma = 8\Delta$, $\epsilon_0 = -0.1\Delta$, $\Omega = 0.05\Delta$, $\lambda = 0.5\Delta$, with temperature put to $T = 0.2\Delta$. For this parameter set, we are in the weak-coupling (underdamped) regime, where the above formalism can be safely applied. The effective potential U(x) then has a single minimum for all values of the phase difference ϕ , see Fig. 2 for $\phi=0$ and $\phi=0.8\pi$. This single-well behavior of the effective oscillator potential surface can be rationalized by noting that the electron force $F_e(x)$ is here mainly determined by the continuum contribu-

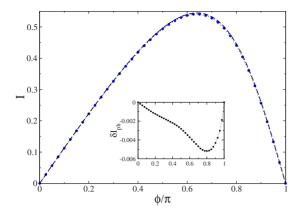


FIG. 1. (Color online) Josephson current in units of $e\Delta/\hbar$ vs superconducting phase difference ϕ for the interacting case (λ =0.5 Δ : blue circles) and for λ =0 (dashed curve). The system parameters (in units of Δ) are Γ =8, ϵ_0 =-0.1, Ω =0.05, with temperature *T*=0.2. Inset: interaction correction to the current, $\delta I_{\rm ph} = I(\lambda) - I(\lambda = 0)$, vs phase difference ϕ for the data in the main panel.

tion, which in turn is almost insensitive to the phase difference ϕ . Interestingly, as seen in Fig. 1, the Josephson current is basically not modified, with only a very small negative interaction correction even for a relatively strong electronvibration coupling λ . The weak sensitivity of the current to λ comes from a strong localization of the oscillator near the bottom of the effective potential U(x) at x=0, see Fig. 2.

The corresponding distribution functions w(E) for $\phi=0$ and $\phi=0.8\pi$ are shown in Fig. 3. The observed singular behavior for small energies *E* is mainly determined by the factor $K^{-1}(E)$ in Eq. (42). For instance, for the continuum contribution, one obtains $K_c(E) \simeq 2T \eta_c(E) \propto E$, and hence we find the scaling $w(E) \propto 1/E$. The approximately linear law $K(E) \propto E$ as $E \rightarrow 0$ stays also valid when including the Andreev-level contribution. Indeed, from Eq. (45), we find $K(E) \approx ET \tilde{\eta}(x,x)$, with the average over phase space (at given energy *E*) defined as $\overline{\tilde{\eta}(x,x)} = \frac{\oint dxp(x)\tilde{\eta}(x,x)}{\oint dxp(x)}$. Note that $\oint dxp(x) \approx 2\pi E/\Omega$, while $\overline{\tilde{\eta}(x,x)}$ is only weakly dependent on *E*. We thus conclude again that $K(E) \propto E$.

For small ϕ , the main contribution to the oscillator damping comes from the continuum states, while for intermediate

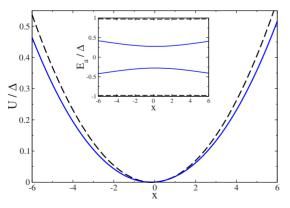


FIG. 2. (Color online) Effective potential U(x) vs dimensionless oscillator coordinate x for $\phi=0$ (black dashed) and $\phi=0.8\pi$ (blue solid curve). System parameters are as in Fig. 1. Inset: Andreev-level spectrum vs x for the two quoted values of ϕ .

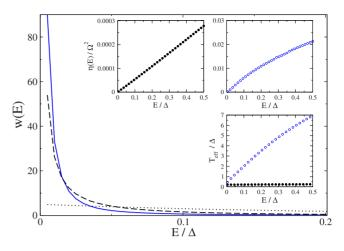


FIG. 3. (Color online) Energy distribution function (42) for $\phi = 0$ (black dashed) and $\phi = 0.8\pi$ (blue solid curve), using the same parameter set as in Fig. 1. The dotted curve shows a Boltzmann distribution for temperature *T*. Insets: damping kernel $\eta(E)$ vs energy *E* for $\phi=0$ (top left) and for $\phi=0.8\pi$ (top right). The corresponding effective temperature $T_{\rm eff}=K(E)/2\eta(E)$ is shown as a function of *E* for these two values of ϕ in the bottom right inset: black filled circles are for $\phi=0$, and blue open circles are for $\phi=0.8\pi$.

 ϕ the Andreev-level contribution starts to dominate. This is explicitly seen in the two upper insets in Fig. 3, where $\eta(E)$ is shown for $\phi=0$ and $\phi=0.8\pi$, respectively. For $\phi=0$, we find a linear *E* dependence, which turns into a square-root dependence for $\phi=0.8\pi$, in accordance with Eqs. (50) and (49), respectively. Furthermore, the bottom right inset of Fig. 3 shows that the effective temperature $T_{\text{eff}}(E)=K(E)/2\eta(E)$ is greatly enhanced for $\phi=0.8\pi$ due to Andreev-level current fluctuations. These fluctuations lead to stronger localization of the oscillator at low *E*. For $\phi=0$, we find $T_{\text{eff}}(E) \approx T$, as expected when the continuum contributions dominate. Nevertheless, even then the oscillator distribution function w(E)strongly deviates from the classical Boltzmann distribution of a free oscillator (shown in Fig. 3 for comparison). This difference can be traced to the prefactor $K^{-1}(E)$ in Eq. (42).

B. Crossover to the double-well potential

Let us next analyze a second parameter set, where we will encounter a nontrivial double-well behavior for the effective oscillator potential U(x). The transition from single-to double-well behavior is here induced by a variation in the phase difference ϕ , and one may therefore affect the conformational state of the molecule in a dissipationless manner in such a setup. The parameter set is given by $\Omega = 0.02\Delta$, Γ =4.8 Δ , $\epsilon_0 = -0.15\Delta$, with electron-vibration coupling strength $\lambda = 0.4\Delta$. Moreover, the temperature has been set to $T=0.25\Delta$. As illustrated in Fig. 4, we indeed find a transition between a single- and a double-well potential induced by a variation in ϕ . Similar transitions (with associated bistabilities) were reported for a two-level system instead of the oscillator,³¹ and for the nonequilibrium normal-state local Holstein model.¹⁶

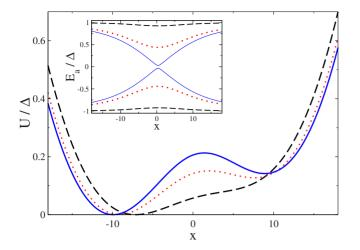


FIG. 4. (Color online) Effective potential U(x) vs x for $\phi=0$ (black dashed), $\phi=0.65\pi$ (red dotted), and $\phi=0.975\pi$ (blue solid curve). System parameters (with $\Delta=1$) are $\Gamma=4.8$, $\epsilon_0=-0.15$, $\Omega=0.02$, $\lambda=0.4$, T=0.25. Inset: Andreev-level spectrum vs x for these three values of ϕ .

Although the continuum contribution to the electron force and thus to the effective potential U(x) still plays an overall dominant role, it is almost insensitive to variations of ϕ . The ϕ -tunable transition to a double-well potential shown in Fig. 4 is therefore caused by Andreev-level contributions to $F_{e}(x)$. We note that the shape of U(x) is also sensitive to temperature through thermal occupation factors of the Andreev levels. The dynamical frequency Ω_E for the oscillator motion in the effective potential U(x) can be strongly renormalized away from the bare oscillator frequency Ω . For the parameters in Fig. 4, we typically find $\Omega_E \approx 0.5 \ \Omega$. The x dependence of the Andreev-level spectrum $E_a(x)$ in the adiabatic limit, i.e., with instantaneous x=x(t), is shown for several phases ϕ in the inset of Fig. 4. Note that this spectrum is rather different from the featureless Andreev-level spectrum for the first parameter set, see inset of Fig. 2.

Figure 5 shows the current-phase relation for this parameter set. The Josephson current again exhibits an overall suppression due to the electron-vibration coupling as reported previously.^{28–30,39} The suppression is now more pronounced than in Fig. 1, but still remains moderate. Moreover, the current-phase relation exhibits small yet characteristic cusps in the crossover region between the single- and double-well situation ($\phi \approx 0.6\pi$ to 0.7π), where Andreev-level noise $\propto I^2(\phi)$ is strongly enhanced.^{37,38} However, the effect of switching between the two potential wells does not have a dramatic influence on the current-phase relation because the magnitude of the current is basically the same in each well: the coordinates $x_{1,2}$ of two local minima are almost symmetric with respect to x=0. Indeed, we find $x_1 \approx -x_2$ and hence $\epsilon(x_1) \approx \lambda x_1 \approx -\epsilon(x_2)$ for strong coupling λ and small ϵ_0 .

Figures 6–8 then show the resulting energy distribution function w(E) for the three values of the phase difference ϕ considered in Fig. 4, respectively. Despite of the *enhanced* effective temperature $T_{\text{eff}}(E)$ as compared to T, we find again that w(E) strongly deviates from a classical (Boltzmann) distribution function. Interestingly, for energies E below the separatrix region, w(E) is well approximated by an effective

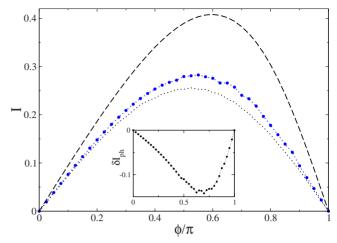


FIG. 5. (Color online) Josephson current (in units of $e\Delta/\hbar$) vs ϕ for the interacting case (λ =0.4 Δ : blue circles) and for λ =0 (black dashed curve). The thin dotted curve shows the result when *x* is held fixed at the global minimum of U(x). System parameters are as in Fig. 4. Inset: interaction correction $\delta I_{\rm ph}$ vs phase difference.

Bose-Einstein function. Indeed, we find that for $E \ll T$, both w(E) and the Bose-Einstein function $n_B(E)$ obey the same equation. As a result, within this region, we find $w(E) \propto 1/E$ instead of the Boltzmann dependence $\propto e^{-E/T}$, implying a much stronger localization of the oscillator's motion near the bottom of the deeper well. Moreover, the damping $\eta(E)$ is determined by both the continuum and Andreev-level contributions, while the diffusion coefficient K(E) is essentially determined by the Andreev-level contribution.

Finally, we address the parameter regime where the described switching from single-to double-well behavior in U(x) is found, see Fig. 9. For simplicity, we consider a fixed vibrational frequency, $\Omega = 0.02\Delta$. For given system param-

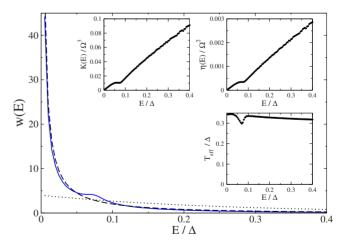


FIG. 6. (Color online) Energy distribution function (42) (blue solid curve) for $\phi=0$ with parameters in Fig. 4. Note that the potential U(x) then has a single minimum. For comparison, the black dotted (black dashed) curve shows a Boltzmann (Bose-Einstein) distribution function for the given temperature $T=0.25\Delta$. The three insets show the corresponding energy dependence of the kernels K(E) (top left), the damping kernel $\eta(E)$ (top right), and the effective temperature $T_{\rm eff}(E)=K(E)/2 \eta(E)$ (bottom right).

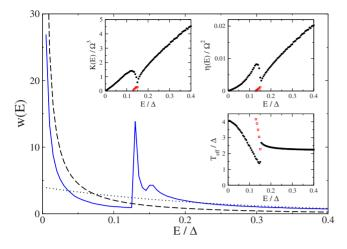


FIG. 7. (Color online) Same as Fig. 6 but for $\phi = 0.65\pi$ (crossover regime between single- and double-well potential). In the insets, results for the deeper and the shallower well below the potential barrier are shown by filled black circles and open red squares, respectively.

eters, when increasing λ , we find from our numerical scheme that double-well behavior starts to appear at $\lambda = \lambda_{c1}$ for $\phi = \pi$. When further increasing λ , the double-well behavior extends to a region with $\phi < \pi$ as well. A second scale $\lambda_{c2} > \lambda_{c1}$ is then defined such that for $\lambda \ge \lambda_{c2}$, the double-well behavior is found for all ϕ . In order to determine $\lambda_{c1,2}$, it is therefore sufficient to probe for the single-to-double-well transition at the phase differences $\phi = \pi$ and $\phi = 0$. The transition region between λ_{c1} and λ_{c2} is in fact rather narrow, cf. the inset of Fig. 9. Note that the location of the switching transition is quite sensitive to temperature. In particular, with increasing *T*, the boundary $\lambda_{c1,2}$ shifts to bigger λ values.

V. CONCLUSIONS

We have shown that the adiabatic limit allows to make analytical progress for an important model of molecular electronics, the superconducting local Holstein model. It describes a spinless resonant electronic level coupled to a

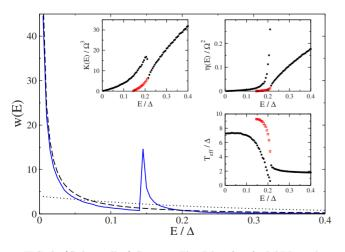


FIG. 8. (Color online) Same as Fig. 7 but for $\phi = 0.975\pi$, where U(x) in Fig. 4 corresponds to a double-well potential.

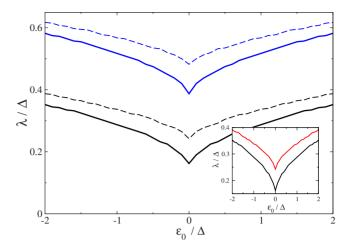


FIG. 9. (Color online) Effective phase diagram in the $\lambda - \epsilon_0$ plane for $\Omega = 0.02$ (units are such that $\Delta = 1$). The main panel shows $\lambda_{c1}(\epsilon_0)$ for T=0.1 (solid curves) and T=0.4 (dashed curves), where single-well behavior is found for $\lambda < \lambda_{c1}$ and double-well behavior starts to set in for $\lambda > \lambda_{c1}$. The black (lower) curves are for $\Gamma = 2$, and the blue (upper) curves are for $\Gamma = 8$. Inset: boundaries λ_{c1} (black lower curve) and λ_{c2} (red upper curve) for $\Gamma = 2$ and T=0.1. For $\lambda > \lambda_{c2}$, the double-well behavior occurs for all values of the phase difference ϕ .

single boson (vibration mode), where the resonant level is coupled to two superconducting reservoirs with a phase difference ϕ . The adiabatic limit is realized when the oscillator frequency Ω is smaller than both the superconducting gap Δ and the dot-to-lead hybridization energy scale Γ . This regime allows for a semiclassical Born-Oppenheimer-type treatment, where the electronic degrees of freedom can be integrated out and give rise to an effective oscillator potential U(x). Moreover, they cause dissipative damping and a stochastic noise force. The most relevant parameter regime turns out to be the underdamped one, where it is appropriate to consider diffusion in energy space, and the effects of damping $[\eta(E)]$ and noise [K(E)] can be taken into account within a standard Fokker-Planck scheme. The resulting distribution function w(E) solving the Fokker-Planck equation can be obtained numerically with moderate effort, and allows us to obtain quantitative results within a controlled approximation for $\Omega \ll \min(\Delta, \Gamma).$

The method has been applied to a calculation of the Josephson current-phase relation $I(\phi)$. While the resulting corrections to the Josephson current are generally small in magnitude even for strong electron-vibration coupling λ , they still cause some features when the effective potential U(x)changes character. In particular, it is possible to induce a change from a single- to a double-well potential surface by variation in the phase difference ϕ . Near the transition point, we predict enhanced Andreev-level noise. Similar transitions from single- to double-well effective potentials were also reported for the normal-state case,¹⁶ but for a nonequilibrium situation where a finite bias voltage is applied and dissipation is unavoidable. In our equilibrium case, the transition is induced by a variation in the superconducting phase and therefore is dissipationless. However, the effect of switching from one to two minima in U(x) on the Josephson current $I(\phi)$ is

ALEX ZAZUNOV AND REINHOLD EGGER

much weaker here, which can be rationalized by noting that the two minima are located symmetrically and the Josephson current is essentially identical when the oscillator is close to a given minimum. It is also worth mentioning that the Josephson current seems always to be *suppressed* by the coupling to the oscillator, independent of the normal-state transmission probability through the junction, i.e., the interaction correction is negative, in contrast to what happens in the normal state.¹³ This conclusion has also been reached via perturbation theory in the electron-vibration coupling λ for the Josephson current.^{29,39}

A quantity that is much more sensitive to the existence of two minima in the effective oscillator potential U(x) is the phonon distribution function. As we have discussed in Sec. **IV**, in the double-well case, the phonon distribution function has a characteristic two-peak structure and displays strong phonon localization. It may be possible to access this quantity experimentally via resonant coherent phonon spectroscopy techniques,^{40,41} and thereby provide clear signatures of the predicted crossover from single-to double-well behavior.

ACKNOWLEDGMENTS

This work was supported by the Grant No. SFB TR 12 of the DFG and by the EU network INSTANS.

- ¹Yu. V. Nazarov and Ya. M. Blanter, *Quantum Transport* (Cambridge University Press, Cambridge, England, 2009).
- ²A. Nitzan and M. A. Ratner, Science **300**, 1384 (2003).
- ³D. Boese and H. Schoeller, Europhys. Lett. 54, 668 (2001).
- ⁴K. Flensberg, Phys. Rev. B **68**, 205323 (2003); S. Braig and K. Flensberg, *ibid.* **68**, 205324 (2003).
- ⁵P. S. Cornaglia, H. Ness, and D. R. Grempel, Phys. Rev. Lett. **93**, 147201 (2004).
- ⁶A. Mitra, I. Aleiner, and A. J. Millis, Phys. Rev. B **69**, 245302 (2004).
- ⁷M. Paulsson, T. Frederiksen, and M. Brandbyge, Phys. Rev. B **72**, 201101(R) (2005).
- ⁸J. Koch and F. von Oppen, Phys. Rev. Lett. **94**, 206804 (2005).
- ⁹D. Mozyrsky, M. B. Hastings, and I. Martin, Phys. Rev. B **73**, 035104 (2006).
- ¹⁰A. Zazunov, D. Feinberg, and T. Martin, Phys. Rev. Lett. **97**, 196801 (2006).
- ¹¹A. Zazunov, D. Feinberg, and T. Martin, Phys. Rev. B **73**, 115405 (2006); A. Zazunov and T. Martin, *ibid.* **76**, 033417 (2007).
- ¹²A. Donarini, M. Grifoni, and K. Richter, Phys. Rev. Lett. **97**, 166801 (2006).
- ¹³R. Egger and A. O. Gogolin, Phys. Rev. B 77, 113405 (2008).
- ¹⁴L. Mühlbacher and E. Rabani, Phys. Rev. Lett. **100**, 176403 (2008).
- ¹⁵M. Leijnse and M. R. Wegewijs, Phys. Rev. B **78**, 235424 (2008).
- ¹⁶F. Pistolesi, Ya. M. Blanter, and I. Martin, Phys. Rev. B 78, 085127 (2008).
- ¹⁷P. Lucignano, G. E. Santoro, M. Fabrizio, and E. Tosatti, Phys. Rev. B 78, 155418 (2008).
- ¹⁸M. Galperin, M. A. Ratner, and A. Nitzan, J. Phys.: Condens. Matter **19**, 103201 (2007).
- ¹⁹N. B. Zhitenev, H. Meng, and Z. Bao, Phys. Rev. Lett. **88**, 226801 (2002); X. H. Qiu, G. V. Nazin, and W. Ho, *ibid.* **92**, 206102 (2004); L. H. Yu, Z. K. Keane, J. W. Ciszek, L. Cheng, M. P. Stewart, J. M. Tour, and D. Natelson, *ibid.* **93**, 266802 (2004).
- ²⁰H. Park, J. Park, A. K. L. Lim, E. H. Anderson, A. P. Alivisatos, and P. L. McEuen, Nature (London) **407**, 57 (2000).
- ²¹J. Park, A. N. Pasupathy, J. I. Goldsmith, C. Chang, Y. Yaish, J. R. Petta, M. Rinkoski, J. P. Sethna, H. D. Abruna, P. L. McEuen,

and D. C. Ralph, Nature (London) **417**, 722 (2002); L. H. Yu and D. Natelson, Nano Lett. **4**, 79 (2004).

- ²² A. N. Pasupathy, J. Park, C. Chang, A. V. Soldatov, S. Lebedkin, R. C. Bialczak, J. E. Grose, L. A. K. Donev, J. P. Sethna, D. C. Ralph, and P. L. McEuen, Nano Lett. **5**, 203 (2005).
- ²³B. J. LeRoy, S. G. Lemay, J. Kong, and C. Dekker, Nature (London) **432**, 371 (2004).
- ²⁴S. Sapmaz, P. Jarillo-Herrero, Ya. M. Blanter, C. Dekker, and H. S. J. van der Zant, Phys. Rev. Lett. **96**, 026801 (2006).
- ²⁵R. H. M. Smit, Y. Noat, C. Untiedt, N. D. Lang, M. C. van Hemert, and J. M. van Ruitenbeek, Nature (London) **419**, 906 (2002); D. Djukic, K. S. Thygesen, C. Untiedt, R. H. M. Smit, K. W. Jacobsen, and J. M. van Ruitenbeek, Phys. Rev. B **71**, 161402(R) (2005).
- ²⁶A. A. Golubov, M. Yu. Kupriyanov, and E. Il'ichev, Rev. Mod. Phys. **76**, 411 (2004).
- ²⁷M. Chauvin, P. vom Stein, D. Esteve, C. Urbina, J. C. Cuevas, and A. Levy Yeyati, Phys. Rev. Lett. **99**, 067008 (2007).
- ²⁸T. Novotný, A. Rossini, and K. Flensberg, Phys. Rev. B 72, 224502 (2005).
- ²⁹A. Zazunov, R. Egger, C. Mora, and T. Martin, Phys. Rev. B 73, 214501 (2006).
- ³⁰J. Sköldberg, T. Löfwander, V. S. Shumeiko, and M. Fogelström, Phys. Rev. Lett. **101**, 087002 (2008).
- ³¹A. Zazunov, A. Schulz, and R. Egger, Phys. Rev. Lett. **102**, 047002 (2009); A. Schulz, A. Zazunov, and R. Egger, Phys. Rev. B **79**, 184517 (2009).
- ³²E. M. Weig, R. H. Blick, T. Brandes, J. Kirschbaum, W. Wegscheider, M. Bichler, and J. P. Kotthaus, Phys. Rev. Lett. **92**, 046804 (2004).
- ³³D. Garcia-Sanchez, A. San Paulo, M. J. Esplandiu, F. Perez-Murano, L. Forró, A. Aguasca, and A. Bachtold, Phys. Rev. Lett. 99, 085501 (2007).
- ³⁴A. K. Hüttel, B. Witkamp, M. Leijnse, M. R. Wegewijs, and H. S. J. van der Zant, Phys. Rev. Lett. **102**, 225501 (2009).
- ³⁵B. Lassagne, Y. Tarakanov, J. Kinaret, D. Garcia-Sanchez, and A. Bachtold, Science **325**, 1107 (2009).
- ³⁶U. Weiss, *Quantum Dissipative Systems*, 3rd ed. (World Scientific, Singapore, 2007).
- ³⁷A. Zazunov, V. S. Shumeiko, E. N. Bratus', J. Lantz, and G. Wendin, Phys. Rev. Lett. **90**, 087003 (2003); A. Zazunov, V. S. Shumeiko, G. Wendin, and E. N. Bratus', Phys. Rev. B **71**, 100 (2003).

214505 (2005).

- ³⁸A. Martín-Rodero, A. Levy Yeyati, and F. J. García-Vidal, Phys. Rev. B **53**, R8891 (1996).
- ³⁹A. Schattka, Diploma thesis, Heinrich-Heine Universität Düsseldorf, 2008.
- ⁴⁰A. Gambetta, C. Manzoni, E. Menna, M. Meneghetti, G. Cerullo,

G. Lanzani, S. Tretiak, A. Piryatinski, A. Saxena, R. L. Martin, and A. R. Bishop, Nat. Phys. 2, 515 (2006).

⁴¹G. D. Sanders, C. J. Stanton, J. H. Kim, K. J. Yee, Y. S. Lim, E. H. Hároz, L. G. Booshehri, J. Kono, and R. Saito, Phys. Rev. B **79**, 205434 (2009).